

Agenda & Background Notes

207th Meeting of State Level Bankers' Committee, Andhra Pradesh

State Level Bankers' Committee of A.P



Convenor • Andhra Bank

Andhra Bank, Circle Office-Amaravati, R R Appa Rao Street, Vijayawada – 520 001 Phone: 0866-2562522, 2562518 Fax: 0866-2562521, Email: slbc@andhrabank.co.in



207th SLBC Meeting Agenda – Index

Adoption of Minutes

Particulars	Page No.		
Adoption of the minutes of 206 th SLBC meeting of AP held on 26.03.2019 and other	1		
meetings of SLBC held after 26.03.2019			

Major Action Points of earlier SLBC / Steering Committee Meetings – ATR

Particulars	Page No.
Major Action Points of earlier SLBC / Steering Committee Meetings – ATR	1

Agenda Notes

Agenda No.		Particulars	
		Review of Financial Inclusion initiatives, expansion of Banking Network and Financial Literacy	3
	А	i) Status of opening of Banking Outlets in Unbanked Villages	3
		ii) Banking Infrastructure details in Visakhapatnam district (one of the 30 recategorised most affected LWE districts in the country)	4
	В	Review of Operations of Business Correspondents	5
	Ь	i) Deployment of Bank Mithras	5
	С	Progress in increasing Digital Modes of Payment in the State	5
1		i) Availability of ATMs in the State of Andhra Pradesh	5
	D	Status of rollout of Direct Benefit Transfer in the State	6
		i. Progress on Accounts opened under PMJDY	6
	Е	Review of inclusion of Financial Education in the School Curriculum, Financial Literacy initiatives by Banks	6
	F	Creating awareness about Various Schemes	6
		Status of Financial Indusion in the State of Andhra Pradesh	7
	G	i) Progress report - Number of Enrollments under Social Security Schemes	7
		ii) Atal Pension Yojana	8
		Review of Credit Disbursement by Banks	
2		Achievement under ACP of the State, Priority Sector Lending	9
	А	i) Bankingata Glance in Andhra Pradesh as on 31.03.2019	9
		ii) Banking Key Indicators of Andhra Pradesh	10
		iii) Comparative Statement of Banking Key Indicators	10



SLBC of AP	207 th Meeting of SLBC Convenor: ⁹ And	hra Bank When tells had.
	iv) Statement of Priority Sector Advances (Outstanding)	11
	v) Achie ve ment of Annual Cre dit Plan as on 31.03.2019	13
	vi) Annual Credit Plan Achievement: Last Three years	14
	vii) Comparative statement of Credit Disbursements (Y-o-Y)	15
	Lending towards Government Sponsored Schemes	16
	i) Deendayal Antyodaya Yojana – National Urban Livelihoods Mission (DAY - NULM) Scheme	16
	ii) Prime Ministers Employment Generation Programme (PMEGP)	16
	iii) Handloom Weavers — Mudra Scheme	17
	iv) Dairy Entrepreneurship Development Scheme (DEDS)	17
В	v) Agri-Ginics & Agri-Business Centers (ACABC)	17
	vi) Credit under DRI	17
	vii) Stand up India Scheme	18
	viii) Pradhan Mantri MUDRA Yojana (PMMY)	18
	ix) Government Sponsored Schemes - Government of Andhra Pradesh	19
	x) Repayment Tracker – Data Sharing with Social Welfare Department	22
	xi) Overdue position under Government Sponsored Schemes	23
	Flow of Credit to Micro, Small & Medium Enterprises (MSME) Sector and Affordable Housing	23
	i) Position of lending under MSME sector	23
С	ii) Credit Guarantee Fund Trust for Micro and Small Enterprises (CGTMSE) Scheme	25
	iii) Export Credit	25
	iv) Affordable Housing	25
	v) Housing for All (Urban) under Pradhan Mantri Awas Yojana (PMAY)	25
D	Grant of Education Loans	26
	i) Position of Education Loans	26
	Agriculture Sector	26
	i) Progress in lending to Agricul ture Sector	26
	ii) Progress in lending to Cultivators (Tenancy)	27
	iii) Progress in Lending to Agriculture Term Loans & Allied Activities	27
E	iv) Pradhan Mantri Fasal Bima Yojana (PMFBY) / Restructured Weather Based Crop Insurance Scheme (WBCIS)	27
	v) Pledge financing against Negotiable Warehouse Receipts (NWRs)	28
	vi) Interest Subvention Scheme for Short Term Crop Loans during the years 2018-19 and 2019-20	28
F	Progress under SHG-Bank linkage	29



3		Doubling Farmers Income by 2022	30
4		CD Ratio	30
5		Position of Overdues/NPAs	31
6		Review of Relief measures by Banks in Areas Affected by Natural Calamities	
7		Discussion on Policy Initiatives of the Central / State Government / RBI	34
,		i. NABARD – Financial Inclusion Fund – A Differentiated Approach	34
		Improving Rural Infrastructure / Credit absorption Capacity	35
	А	Any Large Project conceived by the State Government to help improve C-D Ratio	35
8	В	Explore the scope of State – Specific Potential growth areas	35
	С	Discussion on findings of region-focused studies, if any, and implementing the suggested solutions	36
	D	Identification of gaps in Rural and Agriculture Infrastructure which need Financing	36
9		Efforts towards Skill Development	
10		Steps taken for improving Land Record, Progress in Digitization of Land Records: Loan charge creation module in AP web land portal	
11		Sharing of Success Stories and New Initiatives	
12		Dis cussion on Market Intelligence Issues	
13		Issues remaining unresolved at DCC / DLRC Meeting	40
		i) Conduct of meetings during March, 2019 Quarter under Lead Bank Scheme	40
		ii) Block Level Bankers' Committee (BLBC) Meetings – Conduct; Participation of Branch Managers	41
14		Timely submission of data to SLBC by Banks and LDMs	41
		Other Issues	42
		i) Credit Flow to Minority Communities, Weaker Sections, Women and SC/STs (outstandings)	42
15		ii) Position of MFI finance extended as on 30.06.2018	42
		iii) Circulars issued by RBI	42
		iv) Performance of Regional Rural Banks on important parameters	43

Annexures

S. No.	Particulars	Page No.
1.	Bank wise Number of Branches as on 31.03.2019	45
2.	Bank wise Deposits and Advances & CD Ratio as on 31.03.2019	47
3.	District-wise Number of branches as on 31.03.2019	49

4.	District-wise Deposits and Advances & CD Ratio as on 31.03.2019	50
5.	Bank wise Priority Sector Advances as on 31.03.2019	51
6.	District-wise Priority Sector Advances as on 31.03.2019	53
7.	Bank wise total Agricultural advances outstanding as on 31.03.2019 (Priority and Non Priority)	54
8.	Bank wise Agricultural advances outstanding to Small and Marginal farmers as on 31.03.2019	55
9.	Bank wise advances outstanding to Agriculture Term Loans and Allied activities as on 31.03.2019	56
10.	Bank wise Outstanding SHG Advances as on 31.03.2019	57
11.	Bank wise total MSME advances outstanding as on 31.03.2019 (Priority and Non Priority)	58
12.	Bank wise outstandings under Manufacturing and Service sector under Priority sector as on 31.03.2019	60
13.	Bank wise data on Export Creditas on 31.03.2019	62
14.	Bank wise total Housing Loans as on 31.03.2019 (Priority and Non Priority)	63
15.	Bank wise total Education Loans as on 31.03.2019 (Priority and Non Priority)	64
16.	Bank wise outstanding under Social Infrastructure as on 31.03.2019	65
17.	Bank wise outstanding under Renewable Energy as on 31.03.2019	66
18.	Bank wise Advances under DRI as on 31.03.2019	67
19.	Bank wise Advances to Minority Communities, Weaker Sections, SC /ST, Women as on 31.03.2019	68
20.	Annual Credit Plan 2018-19 Bank wise achievements in all sectors as on 31.03.2019	69
21.	Annual Credit Plan 2018-19 District wise achievements in all sectors as on 31.03.2019	72
22.	Bank wise progress in lending to Agriculture Term Loans as on 31.03.2019	75
23.	Bank wise progress in lending to Allied activities as on 31.03.2019	76
24.	Bank wise Disbursements under Housing Loans as on 31.03.2019	77
25.	Bank wise Disbursements under Education Loans as on 31.03.2019	78
26.	Bank wise position of overdue/NPAs (sector wise) as on 31.03.2019	79
27.	Bank wise position of overdue/NPAs under Government Sponsored Schemes as on 31.03.2019	97
28.	Bank wise list of 48 unbanked villages having population more than 5000	99
29.	Bank wise status of Inactive / Attrition BCs as on 30.04.2019	101
30.	Bank wise APY status as on 31.03.2019	113
31.	Progress under Mudra Loan for Weavers up to 31.03.2019	114
32.	Bank wise performance under Stand Up India as on 31.03.2019	119

207th Meeting of SLBC



33.	Bank wise performance under PMMY as on 31.03.2019	122
34.	District wise progress under CGTMSE during the financial year 2018-19 up to 31.03.2019	124
35.	Bank wise progress in lending to Cultivators (Tenancy)	125
36.	Bank wise performance under Pledge financing against NWRs as on 31.03.2019	126
37.	Bank wise statement of relief measures extended during 2018-19 upto March, 2019	127
38.	Bank wise details of Loan Charge creation as on 27.05.2019	128
39.	Performance report of RSETIs for the financial year 2018-19 up to 31.03.2019	130
40.	Proceedings of the meetings conducted after 206 th SLBC meeting	131



Adoption of the minutes of 206th SLBC meeting of AP held on 26.03.2019 and other meetings of SLBC held after 26.03.2019

The minutes of **206**th **SLBC meeting** held on **March 26, 2019** were circulated to the members of SLBC, LDMs and Government Departments concerned.

The minutes of Sub-committee meetings and Steering Committee meetings held after **26.03.2019** and up to **16.04.2019** were circulated to the members of SLBC, LDMs and Government Departments concerned. Details of the meetings held are furnished hereunder.

SI.	Name of the Meeting	Date of
No.		Meeting held
1	206 th Meeting of SLBC of AP	26.03.2019
2	Sub-Committee Meeting	16.04.2019

These minutes may be taken as approved by the house as no amendments/changes were received by SLBC of Andhra Pradesh.

Major Action Points of earlier SLBC / Steering Committee Meetings - ATR

Action Point	Action initia ted/Status		
Banks to cover unbanked villages	SLBC vide Lr. No. 2716/30/196/014 dated 15.04.2019		
having population more than 5000	requested controllers of banks concerned	to ensure that	
with CBS enabled Banking Outlets as	branches / CBS enabled banking outlets	are invariably	
per RBI guidelines.	opened in the remaining 50 villages as pe	r the directives	
	of RBI at an early date.		
	Present Status:		
		As on 31.03.2019	
	No. of villages to be covered with banking outlets as per road map	567	
	No. of villages covered with CBS enabled Banking Outlet	519	
	No. of villages yet to covered	48	
Banks should submit Escrow account statements since inception of the account to till date (related to debt Redemption scheme) to mail id ryssdata@gmail.com.	requested the Controller of Banks concerned to submit the Escrow account statement to Rythu Sadhikara		



Banks to achieve 100% of the target during 2018-19 in extending finance to cultivators (tenancy).

SLBC vide Lr. No. 2716/30/196/013 dated 15.04.2019 requested controllers of banks to ensure 100% achievement of targets in financing to Tenant farmers.

Present Status:

(Rs. in crores)

Target	7500
Achie ve ment as on 31.03.2019	4266
% of Achievement	56.88%

Banks to sensitize their field functionaries to be proactive and implement the relief measures in an effective manner as per extant guidelines of Reserve Bank of India on Natural calamities. SLBC vide Lr.No.2716/30/196/009 dated 15.04.2019 requested Controllers of all Banks to sensitize the field functionaries to be proactive and implement the relief measures in an effective manner as per extant guidelines of Reserve Bank of India on Natural calamities in coordination with LDM / District Administration in the affected areas.

Banks to initiate necessary steps to complete the process of MoU for data sharing with Industries Department to provide incentives to MSMEs.

SLBC vide Lr. No. 2716/30/196/008 dated 15.04.2019 requested controllers of Banks concerned to initiate necessary steps to complete the process of entering into MOU with the Industries Department for Data sharing (to provide incentives to MSMEs).

Banks to complete the process of loan disbursement and grounding of pending units under Government Sponsored Schemes.

SLBC vide Lr. No. 2716/30/196/011 dated 15.04.2019 requested controllers of all banks to issue necessary instructions to all branches and suitably sensitize the field functionaries to expedite the process of grounding of units and ensure total implementation of the welfare schemes.

Recovery Tracker – Banks to enter MoU with Welfare Department, GoAP and share data regularly for better recovery of the Government schemes.

SLBC vide Lr. No. 2716/30/196/010 dated 15.04.2019 requested banks to speed up the process of entering into MOU and start sharing the data regularly for tracking of the loan repayments.

Constitution of sub-committee for resolution of various issues.

Sub committee meeting was conducted on 16.04.2019 and SLBC has communicated the minutes to all Banks, LDMs and other agencies.

AGENDA- 1

Review of Financial Inclusion initiatives, expansion of Banking Network and Financial Literacy:

A. Status of opening of Banking Outlets in Unbanked Villages:

Reserve Bank of India vide letter FIDD.CO.LBS.No.3712/02.01.001/2017-18 dated 05.06.2018 informed that at least 25 percent of the total number of Banking Outlets opened during a financial year should be opened in unbanked rural centres. A Unbanked Rural Centre (URC) is a rural (Tier 5 and 6) centre that does not have a CBS enabled Banking Outlet of a Scheduled Commercial Bank, a Small Finance Bank, a Payment Bank or a Regional Rural Bank or a branch of Local Area Bank or licensed Cooperative Bank for carrying out customer based banking transactions.

Further, it is informed that the banks should give priority to villages without a banking outlet having population more than 5000 (i.e. Tier 5 centres) and ensure that all such villages under their jurisdiction are covered with a Banking Outlet on a priority basis.

Progress in opening of Banking Outlets in villages with population more than 5000 as on 31.03.2019:

No. of villages to be covered with banking outlets as per road map	567
No. of villages covered with CBS enabled Banking Outlet	519
No. of villages yet to be covered	48

Bank wise list of 48 unbanked villages having population more than 5000 is endosed as **Annexure.No.28**

Bank wise Status:

Bank	No of Allotted Villages	Banking Outlets opened in	Pendi ng	% of Achievement
Allahabad Bank	1	0	1	0.00
Andhra Bank	116	111	5	95.69
APGB	84	84	0	100.00
APGVB	16	16	0	100.00
Axis Bank	1	1	0	100.00
вов	6	2	4	33.33
BOI	14	14	0	100.00

Canara Bank	9	0	9	0.00
СВІ	7	0	7	0.00
CGGB	39	38	1	97.44
Corporation Bank	14	9	5	64.29
HDFC	2	1	1	50.00
Indian Bank	30	28	2	93.33
Indian Overseas Bank	1	1	0	100.00
Karur Vysya bank	4	2	2	50.00
Kotak Mahindra Bank	8	0	8	0.00
Oriental Bank of Commerce	2	0	2	0.00
SBI	140	140	0	100.00
SGB	14	14	0	100.00
Syndicate bank	40	40	0	100.00
UBI	11	11	0	100.00
Uco Bank	1	1	0	100.00
Vijaya Bank	7	6	1	85.71
Grand Total	567	519	48	91.53

Banks are requested to cover villages with CBS enabled Banking Outlets instead of covering through BCs. Further, Banks are requested to complete the process of opening of CBS enabled banking outlets in Unbanked Rural Centres (URC) in villages with above 5000 population villages immediately.

ii) Banking Infrastructure details in Visakhapatnam district (one of the 30 recategorised most affected LWE districts in the country):

Position of Number of Bank Branches & ATMs in Visakhapatnam District:

	Bran ches					
As on	Rural	Se mi Urban	Urban	Metropolitan	Total	ATMs
31.03.2017	194	97	136	337	764	1162
31.03.2018	181	107	103	371	762	1153
31.03.2019	173	113	40	442	768	1244



B. Review of Operations of Business Correspondents:

i) Deployment of Bank Mithras: Status as on 30.04.2019

District	GPs	No. of SSA Points	SSAs covered through Branches	SSAs covered through BCs / Other Modes	Active BCs	Inactive / Attrition BCs
Srikakulam	1099	662	113	549	494	55
Vizianagaram	921	550	99	451	444	7
Visa kha patna m	925	620	132	488	370	118
East Godavari	1069	821	211	610	594	16
West Godavari	908	677	277	400	381	19
Krishna	970	439	172	267	267	0
Guntur	1011	974	431	543	492	51
Prakasam	1030	626	313	313	299	14
SPS Nellore	940	559	187	372	304	68
Chittoor	1363	952	198	754	678	76
YSR Kadapa	790	516	269	247	243	4
Anantapuramu	1003	901	190	711	710	1
Kurnool	889	747	188	559	524	35
Total	12918	9044	2780	6264	5800	464

Bank wise status of Inactive / Attrition BCs as on 30.04.2019 is placed as Annexure.No.29

All banks are requested to deploy the BCs in all inactive locations to cater to the banking needs of public.

C. Progress in increasing Digital Modes of Payment in the State:

i) Availability of ATMs in the State of Andhra Pradesh:

As on	No. of ATMs
31.03.2016	8210
31.03.2017	8908
31.03.2018	8981
31.03.2019	9600

D. Status of rollout of Direct Benefit Transfer in the State:

i. Progress on Accounts opened under PMJDY as on 03.04.2019

Type of Bank	No. of A	accounts Urban	Total No. of Accounts	Total Deposit in Crores	Zero Balance Accounts	RuPay Cards Issued	Aadhaar See ded
PSBs	3445124	3952908	7398032	1512.81	760429	6181880	6693928
Pri va te Se ctor Banks	108235	261744	369979	53.88	149641	354886	321699
RRBs	1321616	662424	1984040	365.46	66843	1321689	1928352
Total	4874975	4877076	9752051	1932.15	976913	7858455	8943979
	otal Accou	10.02%	80.58%	91.71%			

E. Review of inclusion of Financial Education in the School Curriculum, Financial Literacy initiatives by Banks:

Financial Literacy Centres and Rural Branches have been directed by RBI to conduct Financial Literacy camps. As per RBI instructions, "School Children" is one of the target groups for conducting specific camp.

Controlling authorities of all Banks are requested to advise all FLCs and Rural branches to invariably conduct the Financial Literacy camps for creating financial awareness to school children.

Further, it is informed by RBI that the Central Board of Secondary Education had developed financial education material which has been suitably incorporated in the school curriculum in various States.

Government of Andhra Pradesh is requested to explore the possibility of including Financial Education in school curriculum.

F. Creating awareness about Various Schemes:

Financial Literacy Centers (FLCs) - Position in A.P as on 31.03.2019:

Parti culars	No. of FLCs
Number of FLCCs operating in the District Head Quarters	20
Number of FLCCs operating in Lead District Offices	8
Number of FLCCs operating in Other Places	57
Total	85



Conduct of Financial Literacy Camps: All FLCs have been directed by RBI to conduct Financial Literacy camps as under:

- ❖ Two camps per month on 'Going Digital' through UPI and *99# (USSD)
- ❖ Five Target Specific Camps per month covering the target Groups of Farmers, SMEs, SHGs, School Children and Senior Citizens

All Rural Branches of banks are required to conduct one Financial Literacy Camp per month (on the third Friday of each month after branch hours). This camp will cover all the messages that are part of the Financial Awareness Messages (FAME) booklet and the two digital platforms UPI and *99# (USSD).

Number of Camps conducted by FLCs & Rural Branches during 2018-19:

	June	Sept.	De c.	March,
	2018	2018	2018	2019
	Quarter	Quarter	Quarter	Quarter
No. of FLCs	84	84	85	85
No. of Special Camps by FLCs	355	262	281	414
No. of target Specific camps by FLCs	664	642	595	688
No. of Camps by Rural Branches / Banking Outlets	4145	4905	6099	5277

Controlling authorities of all Banks are requested to advise all FLCs and Rural branches to invariably conduct the Financial Literacy camps and create awareness about various schemes, subsidies, facilities e.g. crop insurance, renewable energy etc.

G. Status of Financial Inclusion in the State of Andhra Pradesh:

i) Progress report - Number of Enrollments under Social Security Schemes as on 31.03.2019

Type of Bank	Pradhan Mantri Suraksha Bima Yojana (PMSBY)	Pradhan Mantri Jeevan Jyoti Bima Yojana (PMJJBY)
PSBs induding RRBs	7105783	1797129
Pvt. Sector Banks	562604	67879
Co-operative Banks	63844	19206
Grand Total	7732231	1884214

ii) Atal Pension Yojana:

Performance of Banks in the State during financial year 2018-19 up to 31.03.2019:

Туре	Target	Achievement	% of Achievement
PSBs	274860	327249	119.06
Pvt. Sector Banks	36100	7264	20.12
RRBs	62050	78614	126.69
Othe rs	24120	542	2.25
Grand Total	397130	413669	104.16

Bank wise performance under APY as on 31.03.2019 is placed as **Annexure.No.30**

Since APY is a flagship GoI pension scheme, a concerted and collaborative action is required from all banks considering the huge pension coverage gap existing in the country.



AGENDA- 2

Review of Credit Disbursement by Banks

A. Achievement under ACP of the State, Priority Sector Lending:

i) Banking at a Glance in Andhra Pradesh as on 31.03.2019

(Amount in Crores)

Total Number of Bank Branches	
Rural - 2650 Semi Urban - 2228	7379
Urban - 1839 Metro - 662	
Total Deposits in the State	312642
Total Advances in the State	397350
Credit Deposit Ratio (RBI nom -60%)	127.09%
Total Priority Sector Advances	240220
% of Priority Sector Advances to ANBC (RBI Norm 40%)	72.250/
of which	72.35%
Agricultural Advances	149264
% of Agrl. Adv. to ANBC (RBI norm - 18%)	(44.96%)
Of which	
Small & Marginal Farmers	91828
(RBI norm – 8% of ANBC)	(27.66%)
Micro & Small Enterprises	51398
(% to ANBC)	(15.48%)
Out of which Micro Enterprises	26514
(RBI norm – 7.5% of ANBC)	(7.99%)
Medium Enterprises	6627
Total MSME	58025
(% to ANBC)	(17.48%)
Export Credit	543
Education	3968
Housing	24371
Social Infrastructure	69
Renewable Energy	35
Others	3945
Out of Total Priority Sector Advances, finance to:	
SHGs	27451
Advances to Weaker Sections	91243
(RBI norm - 10% of ANBC)	(27.48%)
Advances to Women	47548
(RBI norm -5% on NBC)	(14.32%)
Advances to SC/ST	14733
Advances to Minorities	15567

Note: % is calculated on total advances of 31st March of previous year instead of ANBC since ANBC is not available for the State.

ii) Banking Key Indicators of Andhra Pradesh:

(Amount in crores)

S. No	PARTICULARS	As on 31.03.2016	As on 31.03.2017	As on 31.03.2018	As on 31.12.2018	As on 31.03.2019
1.	Number of Branches:					
	Rural	2,670	2,777	2,730	2,753	2,650
	Semi Urban	2,024	2,090	2,165	2,187	2,228
	Urban	1,863	1,940	1,850	1,860	1,839
	Metro	332	351	440	448	662
	Total	6,889	7,158	7,185	7,248	7,379
2.	De posits	2,18,022	2,62,556	2,85,858	3,12,002	3,12,642
3.	Incremental Deposits	24,269	44,534	23,302	26,144	26,784
3.	(% of increase)	(12.53%)	(20.43%)	(8.88%)	(9.15%)	(9.37%)
4.	Advances	2,42,311	2,73,372	3,32,021	3,73,586	3,97,350
5.	Incremental advances	26,514	31,061	58,649	41,565	65,329
٥.	(% of increase)	(12.29%)	(12.82%)	(21.45%)	(12.52%)	(19.68%)
6.	C.D.Ratio (RBI norm - 60%)	111.14%	104.12%	116.15%	119.74%	127.09%
7	Incremental CD Ratio	109.25%	69.75%	251.69%	158.98%	243.91%

iii) Comparative Statement of Banking Key Indicators: Number of Branches

Particulars	As on 31.03.2018	As on 31.12.2018	As on 31.03.2019	Increase in No. of Branches over March, 2018	Increase in No. of Branches over December, 2018
Rural	2,730	2,753	2,650	(-80)	(-103)
Se mi Urban	2,165	2,187	2,228	63	41
Urban	1,850	1,860	1,839	(-11)	(-21)
Metro	440	448	662	222	214
Total	7,185	7,248	7,379	194	131

(Amount in crores)

Particulars	As on 31.03.2018	As on 31.12.2018	As on 31.03.2019	% Increase over March, 2018	% Increase over December, 2018
De posits	2,85,858	3,12,002	3,12,642	9.37%	0.21%
Advances	3,32,021	3,73,586	3,97,350	19.68%	6.36%



Comparative statement of Banking Key Indicators as on 31.03.2018 vis-à-vis 31.03.2019 between Public Sector vis-à-vis Private Sector, RRBs & Cooperative Banks:

(Amount in crores)

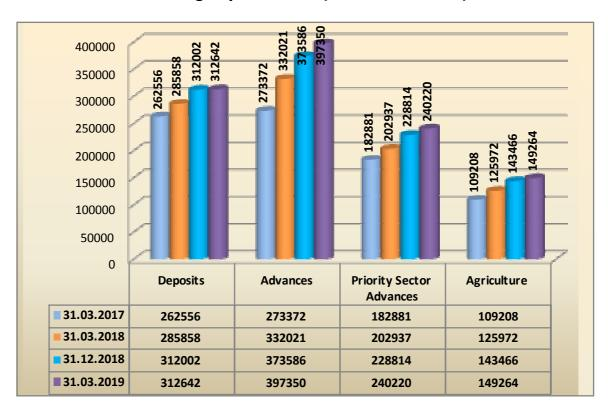
Category	Public Se	ctor Banks	Pvt. Sect	Pvt. Sector Banks		nks RRBs		Banks	Others (APSFC)	
Category	31.03.18	31.03.19	31.03.18	31.03.19	31.03.18	31.03.19	31.03.18	31.03.19	31.03.18	31.03.19
Rural Br.	1565	1484	162	187	812	787	191	192	0	0
Semi Urban Br.	1446	1483	339	339	271	311	109	95	0	0
Urban Br.	1243	1165	366	402	123	138	104	120	14	14
Metro Br.	327	476	76	151	35	35	2	0	0	0
Total Branches	4581	4608	943	1079	1241	1271	406	407	14	14
Deposits	210836	221038	39227	49455	27298	30445	8497	11704	0	0
Advances	238645	284958	54392	66282	24215	28665	13475	16602	1294	843

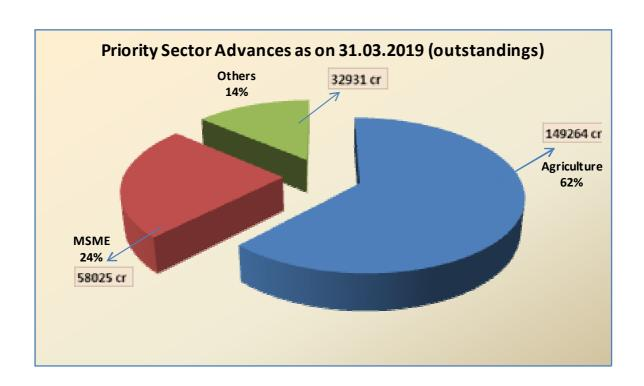
iv) Statement of Priority Sector Advances (Outstanding)

(Amount in crores)

S.		As on	As on	As on	As on	As on
No.	Particulars	31.03.16	31.03.17	31.03.18	31.12.18	31.03.19
1	Short Term Production loans	67,174	72,591	83,084	94,376	98,078
2	Total Agrl. Term Loans	32,749	36,617	42,888	49,090	51,186
3	Total Agrl. Advances	99,923	1,09,208	1,25,972	1,43,466	1,49,264
	% of Agrl. Advances to ANBC (RBI nom- 18%)	46.30%	45.07%	46.08%	43.21%	44.96%
4	Micro & Small Enterprises	36,218	38,971	41,372	47,348	51,398
4	(% to ANBC)	(16.78%)	(16.08%)	(15.13%)	(14.26%)	(15.48%)
	Medium Enterprises (Classified as	4,765	5,012	5,886	6,122	6,627
	Priority Sector w.e.f. 23.04.2015)	4,703	3,012	3,000	0,122	0,027
	MSME Total	40,983	43,983	47,258	53,470	58,025
	(% to ANBC)	(18.99%)	(18.15%)	(17.29%)	(16.10%)	(17.48%)
5	Export Credit	961	807	199	709	543
6	Others' under Priority Sector Advances (% to ANBC)	27,255 (12.63%)	28,883 (11.92%)	29,508 (10.79%)	31,169 (9.39%)	32,388 (9.75%)
Tota	Total Priority Sector Advances		1,82,881	2,02,937	2,28,814	2,40,220
	Priority Sector Advances to ANBC norm -40%)	78.37%	75.47%	74.23%	68.92%	72.35%

Banking Key Indicators (amount in Crores)



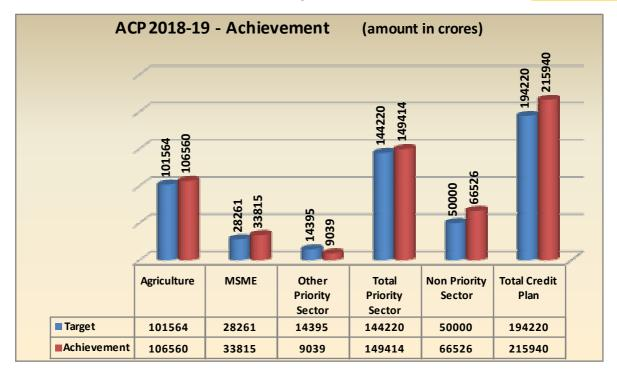




v) Achievement of Annual Credit Plan as on 31.03.2019:

(Rs. in crores)

SI. No	ltem	Target 2018-19	Achievement (Disbursements during 01.04.18 to 31.03.19)	% of Achievement
1	Short Term Crop Production Loans			
_	Kha ri ff	45,750	46,904	102.52%
	Ra bi	29,250	29,817	101.94%
	Total	75,000	76,721	102.29%
2	Agrl.Term Loans			
2	Khariff	10,661	11,914	111.75%
	Ra bi	10,662	12,308	115.44%
	Total	21,323	24,222	113.59%
	Total Farm Credit			
٦	Khariff	56,411	58,818	104.27%
3	Ra bi	39,912	42,125	105.54%
	Total	96,323	1,00,943	104.80%
	Agriculture Infrastructure &	-		
	Ancillary Activities			
4	Kha ri ff	2,621	4,496	171.54%
	Ra bi	2,620	1,121	42.79%
	Total	5,241	5,617	107.17%
	Kha ri ff	59,032	63,314	107.25%
5	Ra bi	42,532	43,246	101.68%
	Total Agriculture	1,01,564	1,06,560	104.92%
6	Micro, Small & Medium Enterprises	28,261	33,815	119.65%
7	Export Credit	200	13	6.50%
8	Education	2,155	796	36.94%
9	Housing	8,500	6,451	75.89%
10	Others under Priority Sector induding Social Infrastructure & Renewable Energy	3,540	1,779	50.25%
11	Total Priority Sector	1,44,220	1,49,414	103.60%
12	Non Priority Sector	50,000	66,526	133.05%
13	Total Credit Plan	1,94,220	2,15,940	111.18%



vi) Annual Credit Plan Achievement: Last Three years

(Amount in crores)

SI.	ltem		6-17 3.2017)		7-18 .2018)	2018-19 (31.03.2019)	
No		Target	Achvmt	Target	Achvmt	Target	Achvmt
1	Short Term Production Loans	60000	58840	63106	67568	75000	76721
2	Total Agrl. Term Loans incl. allied activities	23003	19274	24365	21889	26564	29839
3	Total Agriculture	83003	78114	87471	89457	101564	106560
4	Non Farm Sector / Micro & Small Enterprises	25000	21903	25000	23798	28261	33815
5	Others' under Priority Sector including Export Credit	17535	8236	14335	7827	14395	9039
	Total Priority sector	125538	108253	126806	121082	144220	149414

vii) Comparative statement of Credit Disbursements (Y-o-Y):

(Amount in crores)

SI. No.	ltem	Disbursements from 01.04.2017 to 31.03.2018		% Increase
1	Short term Crop Production Loans	67,568	76,721	13.55%
2	Total Agriculture Term Loans induding Allied activities	21,889	29,839	36.32%
3	Total Agriculture	89,457	1,06,560	19.12%
4	Non Farm Sector / MSME	23,798	33,815	42.09%
5	Other Priority Sector including Export Credit	7,827	9,039	15.48%
6	Total Priority Sector	1,21,082	1,49,414	23.40%
7	Non Priority Sector	80,759	66,526	
8	Total Credit Plan	2,01,841	2,15,940	6.99%



B. Lending towards Government Sponsored Schemes: Government of India

i) Deendayal Antyodaya Yojana – National Urban Livelihoods Mission (DAY - NULM) Scheme: Progress on SEP (Individual) and SEP (Groups) for the financial year 2018-19 as on 31.03.2019

(Amount in crores)

s.	Programme	Taı	rget	Achiev	ement	% of Achievement		
No	Trogramme	Physical	Financial	Physical	Financial	Physical	Financial	
1	SEP (Individual)	12158	182.37	18586	217.37	152.87	119.19	
2	SEP (Groups)	297	29.72	427	30.78	143.77	103.57	

(Source: MEPMA)

MEPMA vide letter Roc.No.540/D2-2018-19 dated 21.05.2019 informed that Banks have been financing units under Self-employment Programme (SEP) Individual and Group under NULM scheme as per Gol/RBI guidelines. Interest subsidy, over and above 7% rate of interest will be available on a bank loan for setting up of individual, group enterprises and SHGs and additional 3% interest subvention is a vailable to regular SHGs.

The interest subvention and VLR is being providing to SHGs through TCS basing on the data shared by the Banks and as on date all Banks are under this platform. Regarding SEP units MEPMA is collecting the data from Banks at regular intervals and reimbursing the interest subvention to all the eligible beneficiaries. MEPMA is facing difficulty in getting data from the bank branches for reimbursing the interest subvention to the beneficiaries of SEP (Individual & Groups).

In view of the above, MEPMA is requesting banks to share the data through online for easy and accurate reimbursement of interest subvention.

ii) Prime Ministers Employment Generation Programme (PMEGP):

Target & Achievement under PMEGP for the year 2018-19 (as on 31.03.2019)

(Rs. in lakhs)

													(114	5. III Iakiis)	
	KVIC, S	S.O. Vijayaw	rada .	KVI	C, DO. Viza	3		APKVIB			DIC			Total	
Category	No. of Projects	Margin Money	Emp.	No. of Projects	Margin Money	Emp.	No. of Projects	Margin Money	Emp.	No. of Projects	Margin Money	Emp.	No. of Projects	Margin Money	Emp.
Target	457	1369.50	3656	390	1170.51	3120	626	1876.73	5007	608	1826	4864	2081	6242.74	16647
Achievement (Gen., Minority, OBC, PHC)	168	921.88	2305	147	853.60	2134	556	2483.81	6231	915	3589.38	8997	1786	7848.67	19667
Scheduled Caste	40	131.01	328	19	80.50	201	96	241.92	606	182	502.61	1264	337	956.03	2399
Scheduled Tribe	3	7.00	18	1	3.50	9	24	54.46	136	50	103.52	261	78	168.48	424
Total Achievement	211	1059.89	2651	167	937.60	2344	676	2780.19	6973	1147	4195.51	10522	2201	8973.18	22490
Women Achievement (out of total)	103	566.17	1415	78	471.02	1178	337	1463.02	3658	576	2177.31	5443	1094	4677.52	11694

(Source: KVIC, Hyderabad)

iii) Handloom Weavers - Mudra Scheme:

Progress on implementation of Micro Units Development and Refinance Agency (MUDRA) scheme to the Handloom Weaver & Weaver Entrepreneurs in the state of Andhra Pradesh up to March, 2019 is as under:

(Rs. in Lakhs)

(including pendi	s Forwarded to Banks ng applications upto rear 2017-18)	Disburse	ed by Banks
Physical	Financial	Physical	Financial
16290	8884.34	6168	3318.93

(Source: Handlooms & Textiles Department)

Progress under Mudra Loan for Weavers up to 31.03.2019 is endosed as Annexure No.31

iv) Dairy Entrepreneurship Development Scheme (DEDS):

Submission of claims in ENSURE: NABARD vide mail dated 27.05.2019 informed that the administrative approval for DEDS for the year 2019-20 has been received from Government of India. Uploading of daims for 2019-20 will be started from 01 June 2019. Since the daims received from 1st April 2019 at bank level are eligible for subsidy, one time relaxation is being provided on the time limit of 30 days from date of sanction for uploading daims. Claims received from 1st April 2019 may be uploaded at the first level in the portal till 30 June 2019. One month validation for second level upload from date of first upload will still be applicable.

From 01 July 2019, controlling offices of banks will be able to upload daims only as per the DEDS guidelines and the earlier relaxation in time lines will be stopped.

v) Agri-Clinics & Agri-Business Centers (ACABC): Progress as on 27.05.2019

S.No	Particulars	Number
1	No. of projects sanctioned	31
2	No. of projects pending	336

(Source: MANAGE)

All Banks are requested to issue necessary instructions to their branches to expedite the dearance of pending loan applications under ACABC scheme and also releasing bank finance to the trained candidates on priority.

vi) Credit under DRI:

Yearended	Outstanding Rs. In Crores
March, 2016	36.39
March, 2017	33.41
March, 2018	33.12
March, 2019	45.65



The credit outstanding under DRI is Rs.45.65 Crores as on 31.03.2019 as against target of Rs. 3,320 Crores (i.e. 1% of the total outstanding advances of 31.03.2018 i.e. Rs.3,32,021 Crores).

The performance is negligible in comparison to the targets. All Banks are requested to make all out efforts to identify the eligible beneficiaries under DRI and to extend finance as per guidelines.

vii) Stand up India Scheme:

	Performance under Stand Up India as on 31.03.2019										
	SC/ST				Women			Total			
Type of Bank	Targets	No. of Accounts Sanctioned	% of Achvt.	Targets	No. of Accounts Sanctioned	% of Achivt.	Targets	No. of Accounts Sanctioned	% of Achivt.		
Public Sector Banks	4523	950	21.00	4523	2980	65.89	9046	3930	43.44		
Private Sector Banks	840	94	11.19	840	163	19.40	1680	257	15.30		
RRBs	1122	54	4.81	1122	212	18.89	2244	266	11.85		
Total	6485	1098	16.93	6485	3355	51.73	12970	4453	34.33		

(Source: www.standupmitra.in)

Bank wise performance is placed as Annexure No.32

viii) Pradhan Mantri MUDRA Yojana (PMMY):

Progress made under Pradhan Mantri MUDRA Yojana for the financial year 2018-19 as on 31.03.2019 in the state of Andhra Pradesh.

(Rs. in crores)

Type of Bank	Total	А	chie ve men t	-	Total	% of
Турс от ватк	Target	Shishu	Kishore	Tarun	Achie ve ment	Achie ve ment
Public Sector Banks	7351.12	282.49	3332.45	2002.57	5617.51	76.42%
Private Sector Banks	886.57	58.31	509.14	323.11	890.56	100.45%
RRBs	1820.00	281.87	1008.98	249.50	1540.35	84.63%
Sub Total	10057.69	622.67	4850.57	2575.18	8048.42	80.02%

(Source: www.mudra.org.in)

Bank wise performance is placed as Annexure No.33



ix) Government Sponsored Schemes - Government of Andhra Prades h: Corporation wise achievement as on 28.05.2019 for the financial year 2018-19

(Rs. in Lakhs)

ST Corporation 15068 2887 11324 13862 75.15 48.00 88.69 10190 3811 4709 46.65 46.65												(Rs. in L	akns)
STCorporation 15068 28877 11324 13862 75.15 48.00 81.69 10190 38.11 4709 46.65	Corporation	Tar	get	-	-	% of A	Achvt.	Subsidy	Released			% of /	Achvt.
SC Corporation 73031 125578 73894 102840 10118 81.89 34372 47320 21148 29217 61.53 61.55 6	Corporation	Units	Amt	Units	Amt	Units	Amt	Units	Amt	Units	Amt	Units	Amt
Economically Backward (Communities (EBCs) 12498 27312 13502 20534 108.03 75.18 1260 2152 660 1099 52.38 51.	ST Corporation	15068	28877	11324	13862	75.15	48.00	8169	10190	3811	4709	46.65	4621
Backward Communities (EBCs) BC Comporation 53766 112132 75288 102361 14003 91.29 15711 21095 8054 10896 5126 51 BC Corporation 53766 112132 75288 102361 14003 91.29 15711 21095 8054 10896 5126 51 Minorities Finance Cop Minorities Finance Cop Most Backward Classes Welfare & Development Comporation 9740 1780 1780 1780 1780 1780 1780 1780 178	SC Corporation	73031	125578	73894	102840	101.18	81.89	34372	47320	21148	29217	6153	61.74
Minorities Finance Corp Christian Minorities Finance Corp Most Backward Classes Welfare & Development Corporation State Kummari Shalivahana Goop. Societies Fed. Ltd., Washermen Corp. Societies Fed. Ltd., Washermen Corp. Societies Fed. Ltd., Washermen Corp. Societies Fed. Ltd., Sagara (Uppara) Corp. Societies Fed. Ltd., Viswaborahmis Corp. Corporation State Ltd., Sagara (Uppara) Corp. Societies Fed. Ltd., Viswaborahmis Corp. Societies Fed. Ltd., Sagara (Uppara) Corp. Societies Fed. Ltd., Sagara (Uppara) Corp. Societies Fed. Ltd., Sagara (Uppara) Corp. Societies Federation Ltd., Madera Finance Corporation Ltd., Sagara (Uppara) Corp. Societies Federation Ltd., Medara Finance Corporation Ltd., Sagara (Uppara) Corp. Societies Federation Ltd., Madera Finance Corporation Ltd., Sagara (Uppara) Corp. Societies Federation Ltd., Medara Finance Corporation Ltd., Sagara (Uppara) Corp. Societies Federation Ltd., Medara Finance Corporation Ltd., Sagara (Uppara) Corp. Societies Federation Ltd., Medara Finance Corporation Ltd., Sagara (Uppara) Corp. Societies Federation Ltd., Medara Finance Corporation Ltd., Sagara (Uppara) Corp. Societies Federation Ltd., Medara Finance Corporation Ltd., Sagara (Uppara) Corp. Societies Federation Ltd., Medara Finance Corporation Ltd., Sagara (Uppara) Corp. Societies Federation Ltd., Medara Finance Corporation Ltd., Sagara (Uppara) Corp. Societies Federation Ltd., Medara Finance Corporation Ltd., Sagara (Uppara) Corp. Societies Federation Ltd., Medara Finance Corporation Ltd., Sagara (Uppara) Corp. Societies Federation Ltd., Sagara (Uppara	Backward	12498	27312	13502	20534	108.03	75.18	1260	2152	660	1099	52.38	51.07
Corp Christian Minorities Finance Corp Corporation State Number Corporation Number Num	BC Corporation	53766	112132	75288	102361	140.03	91.29	15711	21095	8054	10896	5126	51.65
Finance Cop Most Backward Classes Welfare & Development Coporation State Kummari Shalivahana Coop, Societies Fed. Ltd., Washermen Coop, Societies Fed. Ltd., Viswabrahms Coop, Societies Fed. Ltd., Medara Finance Copporation Ltd., Medara Fina		29564	57965	26636	38366	90.10	66.19	20578	29331	2877	4164	1398	14.19
Classes Welfare & Development Corporation		2420	4690	1394	2538	57.60	54.12	624	1091	251	477	40.22	43.73
Shalivahana Coop. Societies Fed. Ltd., Societies Fed. Ltd., Sagara (Uppara) Coop. Ltd., Societies Federation Ltd., Sagara (Uppara) Coop. Societies Federation Ltd	Classes Welfare & Development Corporation	3483	7380	2365	3470	67.90	47.02	104	130	104	130	100.00	100.00
Societies Fed. Ltd., Vsya Community Cop. 1785 3904 2589 4028 145.04 103.19 0 0 0 0 0 0 0 0 0 0 0 0 0 0 0 0 0 0 0	Shalivahana Coop.	3741	9370	2696	4082	72.07	43.56	1430	2129	338	520	23.64	24 <i>4</i> 3
Cop. 170 350 230 420 1430 1631 6 7 4 4 2 9 4 2 9 1 1 1 2 3 2 1	· · · · · · · · · · · · · · · · · · ·	9370	15747	8414	9106	89.80	57.82	527	592	527	592	100.00	100.00
Societies Fed. Ltd., Vaddera Coop. Societies Fed. Ltd., Value		1785	3904	2589	4028	145.04	103.19	0	0	0	0	0.00	0.00
Societies Fed. Ltd.,		6822	9813	6427	4422	9421	45.07	5463	3613	1582	1093	28.96	3026
Cooperative Finance Corporation Ltd., 8663 15672 6530 7435 7538 47.44 4921 5399 1041 1085 2115 20 Viswabrahmins Coop. Corp. Ltd., 4205 9239 2739 3788 65.14 41.00 882 1128 339 428 38.44 37 Sagara (Uppara) Coop. Societies Federation Ltd., 3736 7193 2593 2941 69.41 40.89 1480 1631 414 463 27.97 28 Nayee Brahmin Coop. Societies Federation Ltd., 5725 13681 4836 7525 84.47 55.01 2802 4338 1037 1484 37.01 34 Medara Finance Corporation Ltd., 1123 3022 387 596 34.46 19.72 294 454 27 42 9.18 9 Krishna Balija, Poosala Coop. Societies Fed. Ltd., 1131 3001 559 1003 49.43 33.42 387 737 102 204 26.36 27	•	5823	9947	4913	5069	8437	50 <i>9</i> 6	4289	4337	1085	1110	25.30	25.59
Corp. Ltd., 4205 9239 2739 3788 03.14 4100 882 1128 339 420 36.44 37.77 Sagara (Uppara) Coop. Societies Federation Ltd., 3736 7193 2593 2941 69.41 40.89 1480 1631 414 463 27.97 28 Nayee Brahmin Coop. Societies Federation Ltd., 5725 13681 4836 7525 84.47 55.01 2802 4338 1037 1484 37.01 34 Medara Finance Corporation Ltd., 1123 3022 387 596 34.46 19.72 294 454 27 42 9.18 9 Krishna Balija, Poosala Coop. Societies Fed. Ltd., 1131 3001 559 1003 49.43 33.42 387 737 102 204 26.36 27 Ltd., Bhattraja Coop. Societies Fed. Ltd., 663 1754 247 387 37.25 22.09 247 387 55 74 22.27 19	Cooperative Finance	8663	15672	6530	7435	75.38	47 <i>.</i> 44	4921	5399	1041	1085	21.15	20.10
Societies Federation Ltd., 3736 7193 2593 2941 69.41 40.89 1480 1631 414 463 27.97 28 Nayee Brahmin Coop. Societies Federation Ltd., 5725 13681 4836 7525 84.47 55.01 2802 4338 1037 1484 37.01 34 Medara Finance Corporation Ltd., 1123 3022 387 596 34.46 19.72 294 454 27 42 9.18 9 Krishna Balija, Poosala Coop. Societies Fed. Ltd., 1131 3001 559 1003 49.43 33.42 387 737 102 204 26.36 27 Ltd., Bhattraja Coop. Societies Fed. Ltd., 663 1754 247 387 37.25 22.09 247 387 55 74 22.27 19 Kapu Welfare and Development Corp. Limited 66693 144629 74831 106764 112.20 73.82 20880 31018 8776 13111 42.03 42	Corp. Ltd.,	4205	9239	2739	3788	65.14	41.00	882	1128	339	428	38.44	37 <i>9</i> 5
Societies Federation Ltd., 5725 13681 4836 7525 84.47 55.01 2802 4338 1037 1484 37.01 34.46 Medara Finance Corporation Ltd., 1123 3022 387 596 34.46 19.72 294 454 27 42 9.18 9 Krishna Balija, Poosala Coop. Societies Fed. Ltd., 1131 3001 559 1003 49.43 33.42 387 737 102 204 26.36 27 Ltd., Bhattraja Coop. Societies Fed. Ltd., 663 1754 247 387 37.25 22.09 247 387 55 74 22.27 19 Kapu Welfare and Development Corp. Limited 66693 144629 74831 106764 11220 73.82 20880 31018 8776 13111 42.03 42	Societies Federation	3736	7193	2593	2941	69 <i>4</i> 1	40.89	1480	1631	414	463	2797	2839
Corporation Ltd., 1123 3022 307 308 3440 1372 234 434 27 434 3183 3342 3342 387 737 102 204 2636 27 Ltd., Bhattraja Coop. Societies Fed. Ltd., 663 1754 247 387 3725 22.09 247 387 55 74 22.27 19 Kapu Welfare and Development Corp. Limited 66693 144629 74831 106764 112.20 73.82 20880 31018 8776 13111 42.03 42	Societies Federation	5725	13681	4836	7525	84 <i>4</i> 7	55.01	2802	4338	1037	1484	37.01	3421
Coop. Societies Fed. Ltd., 1131 3001 559 1003 49.43 33.42 387 737 102 204 26.36 27 Bhattraja Coop. Societies Fed. Ltd., 663 1754 247 387 37.25 22.09 247 387 55 74 22.27 19 Kapu Welfare and Development Corp. Limited 66693 144629 74831 106764 112.20 73.82 20880 31018 8776 13111 42.03 42		1123	3022	387	596	34.46	19.72	294	454	27	42	9.18	9.25
Societies Fed. Ltd., Kapu Welfare and Development Corp. Limited 1734 247 367 3723 2203 247 367 367 367 367 3723 2203 247 367 367 367 367 367 367 367 3	Coop. Societies Fed. Ltd.,	1131	3001	559	1003	49.43	33.42	387	737	102	204	2636	27.68
Development Corp. 66693 144629 74831 106764 112.20 73.82 20880 31018 8776 13111 42.03 42.0	Societies Fed. Ltd.,	663	1754	247	387	37.25	22.09	247	387	55	74	2227	1920
Total 309310 610906 322164 441117 104.16 72.21 124420 167072 52228 70898 41.98 42	Development Corp.	66693	144629	74831	106764	11220	73.82	20880	31018	8776	13111	42.03	42.27
	Total	309310	610906	322164	441117	104.16	7221	124420	167072	52228	70898	4198	42.44

(Source: APOBMMS Portal)

Corporation wise achievement as on 28.05.2019 for the financial year 2017-18

(Rs. in Lakhs)

Corporation	Tar	get	-	ored by ink	% of A	chvt.	Subsidy	Released	Loan Di	sburse d		Achvt.
Corporation	Units	Amt	Units	Amt	Units	Amt	Units	Amt	Units	Amt	Units	Amt
ST Corporation	10801	20222	8061	9697	74.63	47.95	8043	9678	7077	8525	87.99	80.88
SC Corporation	93837	197669	74342	106217	79.22	53.73	74102	105912	65253	93889	88.06	88.65
Economically Backward Communities	8034	15755	4640	7803	57.75	49.53	4517	7600	3100	5265	68.63	69.27
BC Corporation	64655	131658	73867	101817	11425	77.33	73659	101552	58334	81336	79.19	80.09
Minorities Finance Corp	15761	38031	14817	20955	94.01	55.10	14691	20772	13409	18880	9127	90.89
Christian Minorities Finance Corp	1918	5 669	954	1719	49.74	3033	925	1660	804	1453	86.92	87.50
Kummari Shalivahana Coop. Societies Fed. Ltd.,	2556	6169	1474	2115	57.67	3428	1474	2115	905	1339	61.40	63.33
Washermen Coop. Societies Fed. Ltd.,	3277	7708	2721	3284	83.03	42.61	2643	3231	1787	2124	67.61	65.73
Valmiki/Boya Coop. Societies Fed. Ltd.,	1210	4816	1686	1993	13934	4139	1673	1991	801	870	47.88	43.71
Vaddera Coop. Societies Fed. Ltd.	1948	4683	1196	1884	61.40	40.23	1196	1884	558	921	46.66	48.89
Toddy Tappers Coop. Finance Corporation Ltd.,	3690	6205	1902	2170	51.54	3497	1867	2129	1158	1361	62.02	63.95
Viswabrahmins Cooperative Corporation Ltd.,	2240	5504	1539	2091	68.71	37.99	1339	1796	941	1238	70.28	68.89
Sagara(Uppara) Coop. Societies Federation Ltd.,	1635	4863	964	1335	58.96	27.46	884	1215	433	598	4898	49.16
Nayee Brahmin Coop. Societies Federation Ltd.,	3116	7205	2475	3757	79 <i>4</i> 3	52.15	2063	2974	1753	2481	84.97	83 <i>4</i> 1
Medara Finance Corporation Ltd.,	1123	3390	672	1106	59.84	32.62	672	1106	500	791	74 <i>4</i> 0	71.56
Krishna Balija, Poosala Coop. Societies Fed. Ltd.	1242	2677	480	878	38.65	32.78	480	878	379	696	78.96	7932
Bhattraja Coop. Societies Fed. Ltd.	872	1778	173	317	19.84	17.81	173	317	55	96	31.79	3031
Kapu Welfare and Development Corp. Limited	61888	128288	65776	94919	10628	73.99	65167	94003	49470	73035	75.91	77.69
Total	279803	592290	257739	364057	9211	61.47	254625	359870	202990	289650	79.72	8049

(Source: APOBMMS Portal)

Corporation wise achievement as on 28.05.2019 for the financial year 2016-17

(Rs. in Lakhs)

Corporation	Tar	get	Sponso Bai	•	% of A	Achvt.	Subsidy	Released	Loan Di	sb ursed	% of	Achvt.
	Units	Amt	Units	Amt	Units	Amt	Units	Amt	Units	Amt	Units	Amt
ST Corporation	6145	10974	3975	4734	64.69	43.14	3970	4729	3659	4353	92.17	92.04
SC Corporation	46063	84159	32205	42493	69.92	50.49	32189	42477	30178	39683	93.75	93.42
BC Corporation	65729	79472	48130	57893	73.22	72.85	48058	57813	43243	52073	89.98	90.07
Minorities Finance Corp	12787	23482	7851	8175	61.40	34.81	7746	8083	7404	7718	95.58	95.48
Christian Minorities Finance Corp	1131	2245	574	942	50.75	41.97	560	916	540	886	96.43	96.78
Kummari Shalivahana Cooperative Societies Federation Ltd.,	3253	5752	1561	1449	47.99	25.19	1561	1449	1260	1188	80.72	81.95
Washermen Cooperative Societies Federation Ltd.,	4628	9618	2734	2390	59.08	24.85	2723	2385	2174	1941	79.84	81.38
Valmiki/Boya Cooperative Societies Federation Ltd.,	3243	4217	2172	1215	66.98	28.81	2026	1140	1503	810	74.19	71.05
Vaddera Cooperative Societies Fed. Ltd.,	4370	6597	2641	1958	60.43	29.68	2608	1923	2193	1630	84.09	84.75
Viswabrahmins Cooperative Corporation Ltd.,	2864	6146	1363	1786	47.59	29.05	1339	1762	984	1308	73.49	74.23
Sagara(Uppara) Cooperative Societies Federation Ltd.,	3633	6359	2090	1698	57.53	26.70	2060	1668	1606	1236	77.96	74.13
Nayee Brahmin Cooperative Societies Federation Ltd.,	4427	8715	1562	1320	35.28	15.15	1526	1280	1152	943	75.49	73.68
Medara Finance Corporation Ltd.,	1504	3640	433	447	28.79	12.28	433	447	367	398	84.76	88.93
Krishna Balija, Poosala Cooperative Societies Fed. Ltd.,	1261	2854	143	124	11.34	4.34	143	124	123	101	86.01	81.45
Bhattraja Cooperative Societies Federation Ltd.,	1346	3094	179	190	13.30	6.14	179	190	135	119	75.42	62.63
Kapu Welfare and Development Corporation Limited	55717	88391	58721	75022	105.39	84.88	58711	75020	51058	65409	86.96	87.19
Total	218101	345715	166334	201836	76.26	58.38	165832	201406	147579	179796	88.99	89.27

(Source: APOBMMS Portal)

Sericulture: Achievement as on March, 2019

(Amt. in Lakhs)

	Target 2	018-19	Applications Sponsored					% of Achievement against Sponsored
	Number	Amount		Number	Amount	Number	Amount	Number
On Farm	1791	2935	1037	953	581.53	845	500.75	81.49
Non Farm	86	990	82	26	54.00	17 36.00		20.73

(Source: Department of Sericulture)

Welfare of Differently Abled, Transgender & Senior Citizens: Achievement as on March, 2019

(Amt. in Lakhs)

Tar	get	Achiev	ement	% of Achievement		
Physical	Financial	Physical	Financial	Physical	Financial	
2950	2950	1786	1672	60.54	56.68	

(Source: Department of Welfare of Differently Abled, Transgender & Senior Citizens)



x) Repayment Tracker – Data Sharing with Social Welfare Department: Status as on 30.05.2019

S.NO	BANK NAME	MOU STATUS	DATA SHARING	REMARKS
		SIAIUS		In totally there was1,00,000 ban accounts, but they have shared only
1	STATE BANK OF INDIA	Completed	Test Data	17,000 ban details and transaction details yet to shared. Multiple
		·	Shared	Follow-ups done but no success.
2	ANDHRA BANK	Completed	Regularly	Data Shared till date
3	APGB	Completed	Regularly	Data Shared till date.
4	CGGB	Completed	Regularly	Data Shared till date.
5	VIJAYA BANK	Completed	Regularly	Data Shared till January but transaction information is not as per the format.
6	APGVB	Completed	Regularly	Data Shared till date.
7	PUNJAB NATIONAL BANK	Completed	Regularly	Data Shared till January.
8	SYNDICATE BANK	Completed	Regularly	Data Shared till date.
9	CANARA BANK	Completed	Regularly	Data Shared till date.
10	AXIS Bank	Completed	Regularly	Data Shared till date.
11	CITY UNION BANK	Completed	Shared	Data Shared only for the month of January and February.
				We have received the data on 22-03-2019, but gaps in the data.
				1. Same outstanding amount was mentioned for different transaction
12	INDIAN BANK	Completed	Shared	dates.
		·		2. For few records loan amount was mentioned but installment amount,
				installment date, installment periodicity was not mentioned. Multiple
				Follow-ups done but no success.
13	UNION BANK OF INDIA	Completed	Shared	Only Loan Information shared, Transaction information is not as per the format.
14	BANK OFBARODA	Completed	Shared	Data shared in the TXT format, but the data is not in proper order/format
	Brank Of Brakobit	Completed	Silarea	Loan account details are not provided. There are some gaps in
				transaction data,
4.5	CENTRAL DANIE OF INDIA	Carrelatad	Cla a va al	1. Asset Classification was not mentioned for most of the records.
15	CENTRAL BANK OF INDIA	Completed	Shared	2. Installment paid date is given as '00/00/0000' for some of the records.
				3. For Sub-standard, Doubtful and Loss Assets Overdue Amount was not
				mentioned. Issue of their IT Team.
16	SAPTHAGIRIBANK	Completed	Shared	Data Shared till January but transaction information is not as per the
	3/11 //// CINID/114K	Completed	Silarea	format.
17	INDIAN OVERSEAS BANK	Completed	Shared	Data is not shared as per the format. Loan Amount is Zero for few records.
			Test Data	
18	APCOB	Completed	Shared	Data is not as per the required format.
19	KARUR VYSA BANK	Completed	Not Started	Requested one more week to share the data. Pending with the Head
	KANOK VIJABANK	Completed	Not started	Office.
20	DENA BANK	Completed	Not Started	No Response, Bank merged into BOB
21	BANK OF INDIA	Completed	Not Started	Data shared to Bank, Data Pending with Head office for sharing. No Data
		3 0p.c.ca		Received
22	HDFC Bank	Completed	Not Started	Data shared to Bank, Data Pending with Head office for sharing. Ensured
22	LINITED DANK OF INDIA	In nm gross		by this month end to share the data.
23	UNITED BANK OF INDIA CORPORATION BANK	In progress		Yet to receive permission from Zonal Office for taking up MOU. Need 1 week time for taking up MOU.
25	Allahabad Bank	In progress In progress		Yet to receive permissions from Head Office for taking up MOU.
26	BANK OF MAHARASTHRA	In progress		Need 1 week time fortaking up MOU.
27	IDBI Bank	In Progress		Need 1 week time for taking up MOU.
28	South Indian Bank	In Progress		Need 10 days fortaking up MOU.
29	ING Vysya Bank	Open		Not join with MoU.
	Oriental Bank of			
30	commerce	Open		Not join with MoU.
31	ICICI Bank	Open		No response.

Banks which have completed MoU process share the data to Department regularly before 10th of succeeding month without fail. Banks which have not completed the MoU process ensure signing of MoU for sharing information with Social welfare Department, GoAP for the purpose of repayment tracking.



xi) Overdue position under Government Sponsored Schemes as on 31.03.2019

(Rs. In Crores)

	Outsta	anding			Overd	due		Non –	- Performing	g Assets
Sector	No. of A/Cs	Amount	No. of overdue A/Cs	Total balance in overdue A/Cs	% to Outstan ding	Actual overdue amount	% of Actual overdue to O/s	No. of A/Cs	Amount	% of NPA to O/s
State G.S.S	793968	11148.04	177800	2218.38	19.90%	661.40	5.93%	63768	461.55	4.14%
Central G.S.S	1209949	22901.09	241304	2783.72	12.16%	751.60	3.28%	75863	584.03	2.55%
Of which										
SGSY/NRLM	348828	11550.88	38236	807.62	6.99%	237.61	2.06%	11204	130.29	1.13%
SJSRY / NULM	106750	3145.49	9425	146.03	4.64%	73.68	2.34%	4884	30.18	0.96%
PMRY/PMEGP	15532	329.15	3983	100.43	30.51%	43.69	13.27%	2330	36.41	11.06%

C. Flow of Credit to Micro, Small & Medium Enterprises (MSME) Sector and Affordable Housing:

i) Position of lending under MSME sector

(Amt. In Crores)

	Outsta	ndi ng	Outsta	ndi ng	Outstanding		
Particulars Particulars	as on 31.03.2017		as on 31.0	03.2018	as on 31.03.2019		
Particulars	A/cs.	Amt.	A/cs.	Amt.	A/cs.	Amt.	
Micro Enterprises	1017769	21197	948358	22814	1199612	26514	
Small Enterprises	139703	17774	138286	18558	142150	24884	
Total MSE	1157472	38971	1086644	41372	1341762	51398	
% of							
Mi croenterprises to	87.93%	54.39%	87.27%	55.14%	89.41%	51.59%	
total MSE							
Medium Enterprises	112754	5012	82137	5886	8920	6627	
Total MSME	1270226	43983	1168781	47258	1350682	58025	

Outstanding position under Manufacturing and Service sectors as on 31.03.2019:

(Amt.in Crores)

	Manufac	turing	Serv	ice	Total		
Particulars	A/cs.	Amt.	A/cs.	Amt.	A/cs.	Amt.	
Micro Enterprises	141490	6261	1058122	20253	1199612	26514	
Small Enterprises	44285	8813	97865	16071	142150	24884	
Medium Enterprises	2185	3052	6735	3575	8920	6627	
Total MSME	187960	18126	1162722	39899	1350682	58025	



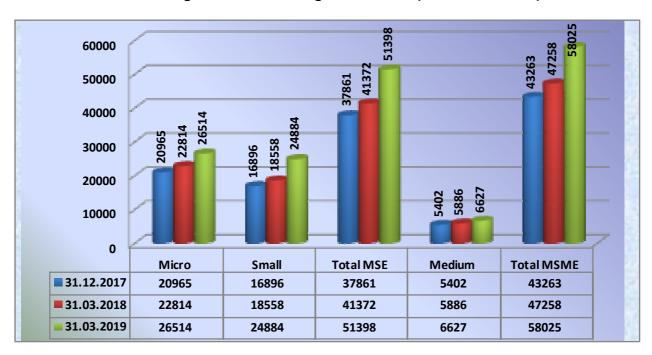
Disbursements under ACP 2018-19 for MSME sector:

(Amt.in crores)

Sector	Target 2018-19	Achievement (Disbursements during 01.04.18 to 31.03.19)	% of Achievement
Micro	14028	15004	106.96%
Small	11500	14688	127.72%
Medium	2733	4123	150.86%
Total	28261	33815	119.65%

PM's Task Force –Recommendations	Norm	Actual
PIVIS TASK FORCE – Recommendations	%	%
Banks are advised to achieve a 20 per cent year-on-year growth in credit to micro and small enterprises (March, 2018 to March, 2019)	20	24.23
10 per cent annual growth in the number of micro enterprise accounts (March, 2018 to March, 2019)	10	26.49
60 per cent of total lending to MSE sector as on corresponding quarter of the previous year to Micro enterprises.	60	64.09

Outstanding Position of Lending under MSME (Amount in crores)





ii) Credit Guarantee Fund Trust for Micro and Small Enterprises (CGTMSE) Scheme:

S. No	Year	Proposals covere	d during the year
3. 140	Teat	No. of A/cs.	Amount (in Crs.)
01	2015-16	18514	384.55
02	2016-17	13909	385.43
03	2017-18	10136	340.87
04	2018-19	28152	795.43

District wise progress under CGTMSE up to 31.03.2019 during the financial year 2018-19 is placed as **Annexure No.34**

iii) Export Credit:

Outstanding position of finance under Export Credit as on 31.03.2019 placed as Annexure No.13

iv) Affordable Housing: Position of Housing Loans as on 31.03.2019

(Rs in Crores)

Year	Total Outs	tanding	Disbursements		
real	No. of a/cs	Amount	No. of a/cs	Amount	
2015-16	390605	18820	53878	3060	
2016-17	396028	20028	45504	4919	
2017-18	283326	22223	51189	4526	
2018-19	300835	24371	86449	6451	

v) Housing for All (Urban) under Pradhan Mantri Awas Yojana (PMAY):

Credit Linked Subsidy Scheme (CLSS):

Controlling authorities of all banks are requested to issue suitable instructions to the branches under their control and take steps to speed-up the implementation of PMAY-CLSS.

Pradhan Mantri Awas Yojana (PMAY) - Housing for All (Urban) - Affordable Housing in Partnership (AHP):

Status up to 30.05.2019

(Amt.in crores)

No. of Documents	No. of Loans	Amount	No. of Loans	Amount
Submitted to Banks	Sanctioned	Sanctioned	Released	Released
70035	14546	423.23	9357	157.75



D. Grant of Education Loans:

i) Position of Education Loans as on 31.03.2019:

(Rs in Crore)

Year	Total Outstan	ding	Disbursements		
Teal	No. of a/c s	Amount	No. of a/cs	Amount	
2015-16	149849	3650	23893	715	
2016-17	146937	3857	23610	651	
2017-18	109144	4036	27637	656	
2018-19	104597	3968	35779	796	

E. Agriculture Sector:

i) Progress in lending to Agriculture Sector:

(Rs. in crores)

SI. No	ltem	Target 2018-19	Achievement (Disbursements during 01.04.18 to 31.03.19)	% of Achievement
1	Short Term Crop Production Loans			
	Kha ri ff	45,750	46,904	102.52%
	Ra bi	29,250	29,817	101.94%
	Total	75,000	76,721	102.29%
2	Agrl.Term Loans			
	Kha ri ff	10,661	11,914	111.75%
	Ra bi	10,662	12,308	115.44%
	Total	21,323	24,222	113.59%
	Total Farm Credit			
3	Kha ri ff	56,411	58,818	104.27%
3	Ra bi	39,912	42,125	105.54%
	Total	96,323	1,00,943	104.80%
	Agriculture Infrastructure &			
	Ancillary Activities			
4	Khariff	2,621	4,496	171.54%
	Ra bi	2,620	1,121	42.79%
	Total	5,241	5,617	107.17%
	Khariff	59,032	63,314	107.25%
5	Ra bi	42,532	43,246	101.68%
	Total Agriculture	1,01,564	1,06,560	104.92%

ii) Progress in lending to Cultivators (Tenancy):

Finance extended to LEC holders during 2018-19 up to 31.03.2019 is as follows:

(Rs.in crores)

Target fo	r finance to	Finance to	\ chio	vo mont
Tenant	t fa me rs	Tenant farmers	Achie ve ment	
Accounts	Amount	through	Accounts	Amount
		LECs	199566	1841.69
		CoCs	80520	494.22
824623	7500.00	JLGs	57305	734.04
024023	7500.00	RMGs	51362	918.56
		Others .	43915	277.88
		Total	432668	4266.39
		52.47%	56.89%	

(LEC-Loan Eligibility Card, CoC-certificate of Cultivation, JLG-Joint Liability Group, RMG-Rythu Mitra Group)

Bank wise performance is placed as Annexure.No.35

iii) Progress in Lending to Agriculture Term Loans & Allied Activities:

(Amount in crores)

Sector	Target	Achievement	% of
Sector	raiget	Acilievellient	Achievement
MinorIrrigation	1276	148.71	11.65
Farm Mechanization	2423	412.53	17.03
Plantation & Horticulture	1303	717.98	55.10
Forestry and Wasteland Development	396	66.81	16.87
Dairy	5492	1361.66	24.79
Poultry	1181	691.11	58.52
Sheep / Goat / Piggery	1052	365.62	34.75
Fisheries	1829	282.89	15.47

iv) Pradhan Mantri Fasal Bima Yojana (PMFBY) / Restructured Weather Based Crop Insurance Scheme (WBCIS): Kharif-19 & Rabi, 2019-20:

Government of Andhra Pradesh has issued orders for Notification of Crops and Areas (Districtwise) for implementation of Pradhan Mantri Fasal Bima Yojana (PMFBY) & Restructured Weather Based Crop Insurance Scheme (RWBQS) for Kharif, 2019 & Rabi, 2019-20 in the State.

S.No.	Scheme	G.O.Ms.No.	Da te
1	PMFBY	55	29.05.2019
2	RWBGS	56	29.05.2019



SLBC vide Lr. No: 2716/30/46/062 dated 30.05.2019 has already disculated the above G.Os to controlling authorities of all Banks and requested to communicate guidelines to branches for necessary implementation.

v) Pledge financing against Negotiable Warehouse Receipts (NWRs): in the state of Andhra Pradesh for the quarter ended March, 2019

Sr.	Name of the Bank		nts during the rter	Outstanding as at end of quarter		
No.	Name of the bank	No. of Accounts	Amount (crores)	No. of Accounts	Amount (crores)	
1	Public Sector Banks	2136	118.68	5390	253.05	
2	Private Sector Banks	2148	92.48	3989	285.97	
3	RRBs	11	0.47	219	19.49	
4	Cooperative Banks	82	4.62	386	25.64	
	Grand Total	4377	216.25	9984	584.15	

Bank wise statement for the quarter ended March, 2019 is placed as Annexure No.36

vi) Interest Subvention Scheme for Short Term Crop Loans during the years 2018-19 and 2019-20:

Reserve Bank of India vide circular RBI/2018-19/137, FIDD.CO.FSD.BC.No.15/05.02.001/2018-19 dated 07.03.2019 communicated that, Government of India has approved the implementation of the Interest Subvention Scheme with modifications for the years 2018-19 and 2019-20 for short term crop loans up to ₹3 lakh with the following stipulations:

- In order to provide short-term crop loans upto ₹ 3 lakh to farmers at an interest rate of 7% p.a. during the years 2018-19 and 2019-20, it has been decided to offer interest subvention of 2% per annum to lending institutions viz. Public Sector Banks (PSBs) and Private Sector Commercial Banks (in respect of loans given by their rural and semi-urban branches only). This interest subvention of 2% will be calculated on the crop loan amount from the date of its disbursement/drawal up to the date of actual repayment of the crop loan by the farmer or up to the due date of the loan fixed by the banks whichever is earlier, subject to a maximum period of one year.
- ✓ To provide an additional interest subvention of 3% per annum to such of those farmers repaying in time i.e. from the date of disbursement of the crop loan upto the actual date of repayment by farmers or upto the due date fixed by the banks for repayment of crop loan, whichever is earlier, subject to a maximum period of one year from the date of disbursement. This also implies that the farmers repaying promptly as above would get short term crop loans @ 4% per annum during the years 2018-19 and 2019-20. This benefit would not accrue to those farmers who repay their crop loans after one year of a vailing such loans.



- In order to discourage distress sale by farmers and to encourage them to store their produce in warehouses, the benefit of interest subvention will be available to small and marginal farmers having Kisan Credit Card for a further period of upto six months post the harvest of the crop at the same rate as available to crop loan against negotiable warehouse receipts issued on the produce stored in warehouses accredited with Warehousing Development Regulatory Authority (WDRA).
- ✓ To provide relief to farmers affected by natural calamities, an interest subvention of 2% per annum will be made available to banks for the first year on the restructured loan amount. Such restructured loans will attract normal rate of interest from the second year onwards.
- However, to provide relief to the farmers affected due to severe natural calamities, an interest subvention of 2 percent per annum will be made available to banks for the first three years/entire period (subject to a maximum of five years) on the restructured loan amount. Further, in all such cases, the benefit of prompt repayment incentive @ 3% per annum shall also be provided to the affected farmers. The grant of such benefits in cases of severe natural calamities shall, however, be decided by a High Level Committee (HLC) based on the recommendation of Inter-Ministerial Central Team (IMCT) and Sub Committee of National Executive Committee (SC-NEC).
- ✓ To avoid multiple loaning and to ensure that only genuine farmers avail concessional crop loan through the mechanism of gold loans, the lending institutions may conduct due diligence and ensure proper documentation including recording of land details even when the farmer avails gold loans for such purposes.
- ✓ To ensure hassle-free benefits to farmers under Interest Subvention Scheme, banks are advised to make Aadhar linkage mandatory for a vailing short-term crop loans in 2018-19 and 2019-20.

F. Progress under SHG-Bank linkage:

(Rs. In crores)

		Rural SHG		Urban SHG		Total			Outstan ding (Rural& Urban)		
Year	Target	Disburse	me nts	Target	Disburs	eme nts	Target	Disburse	eme nts	No.	Amt.
	Amt.	No.	Amt.	Amt.	No.	Amt.	Amt.	No.	Amt.	NO.	AIIIC.
2016-17	11375	385456	12246	1875	62266	2515	13250	447722	14761	837056	17850
2017-18	11011	493014	13402	2001	70604	3112	13012	563618	16514	931620	21873
2018-19	11007	429392	15528	2366	74533	3842	13373	503925	19370	982406	27451

SLBC of AP



AGENDA- 3

Doubling of Farmers Income by 2022: The strategy to achieve this goal, inter-alia, include,

- ❖ Focus on irrigation with large budgets, with the aim of "per drop, more crop"
- Provision of quality seeds and nutrients based on soil health of each field
- ❖ Investments in warehousing and cold chains to prevent post-harvest crop losses
- Promotion of value addition through food processing
- Creation of a national farm market, removing distortions and developinfrastructure such as eplatform
- ❖ Strengthening of crop insurance scheme to mitigate risks at affordable cost
- ❖ Promotion of ancillary activities like poultry, bee-keeping and fisheries.

AGENDA- 4

CD Ratio:

District wise position of CD ration as on 31.03.2019

S.No.	Name of the District	CD Ratio
1	Sri kakulam	106.48
2	Vizianaga ram	117.64
3	Visakhapatnam	131.13
4	East Goda va ri	123.51
5	West Godavari	150.93
6	Krishna	148.11
7	Guntur	139.73
8	Prakasam	169.17
9	SPS Nellore	138.74
10	Chittoor	69.71
11	YSR Kadapa	108.25
12	Ananthapuram	118.14
13	kumool	131.47
_	127.09	

The CD Ratio in the State of Andhra Pradesh is 127.09% and no District in the State is having CD ratio below 40%.

Position of Overdues/NPAs: Position as on 31.03.2019 under various sectors

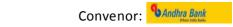
(Rs.in Crores)

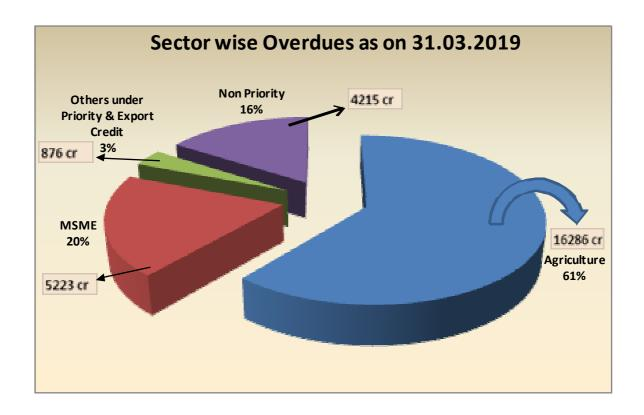
	Outstanding		Overdue			Non – Performing Assets	
Sector	No. of a/cs	Amount	No. of overdue accounts	Total balance in overdue accounts	Actual overdue amount	No. of accounts	Amount
Short Term Crop Production Advances	10337172	98078.16	2522595	26473.85	13301.01	300901	2612.55
Agrl.Term Loans Induding Agrl. Allied Activities	1849941	41956.01	254786	5307.93	2499.53	111539	1730.21
Total Farm Credit	12187113	140034.17	2777381	31781.78	15800.54	412440	4342.76
Agriculture Infrastructure	4152	601.70	195	121.93	71.76	50	68.49
Ancillary Activities	8281	8627.75	14068	849.59	413.74	283	318.96
Total Agriculture Advances	12199546	149263.62	2791644	32753.30	16286.04	412773	4730.21
MSME Sector Advances	1350682	58024.60	390998	11917.06	5222.55	143877	3090.76
Export Credit	64	542.97	10	8.23	6.07	0	0.00
Others under Priority Sector Advances	649104	32388.91	130378	7041.19	870.72	43279	614.38
Total Priority Sector Advances	14199396	240220.10	3313030	51719.78	22385.38	599929	8435.35
Non-priority sector loans	3153224	157129.50	403737	10571.73	4214.54	134879	3182.63
Total Advances	17352620	397349.60	3716767	62291.51	26599.92	734808	11617.98
Housing Loans	300835	24370.87	71300	5880.56	514.51	10333	326.07
Education Loans	104597	3968.48	20747	735.47	170.10	8244	156.97
Self Help Groups	982406	27450.60	84014	2074.79	574.25	24006	358.92

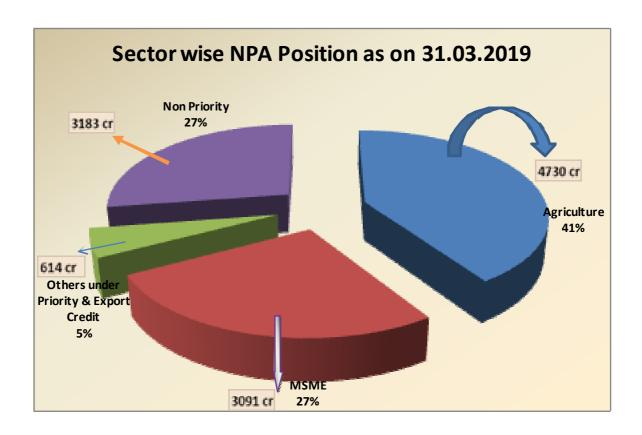
Overdue / NPA position as on 31.03.2019 under various sectors

(Rs. in Crores)

	1					`	
Sector	Outstanding Amount	Total balance in overdue accounts	% of total balance in overdue accounts to outstanding	Overdue Amount	% of overdue Amount to outstanding	NPA Amount	% of NPA to outstanding
Short Term Crop Production Advances	98078.16	26473.85	26.99	13301.01	13.56	2612.55	2.66
Agrl.Term Loans Including Agrl. Allied Activities	41956.01	5307.93	12.65	2499.53	5.96	1730.21	4.12
Total Farm Credit	140034.17	31781.78	22.70	15800.54	11.28	4342.76	3.10
Agriculture Infrastructure	601.7	121.93	20.26	71.76	11.93	68.49	11.38
Ancillary Activities	8627.75	849.59	9.85	413.74	4.80	318.96	3.70
Total Agriculture Advances	149263.62	32753.30	21.94	16286.04	10.91	4730.21	3.17
MSME Sector Advances	58024.60	11917.06	20.54	5222.55	9.00	3090.76	5.33
Export Credit	542.97	8.23	1.52	6.07	1.12	0	0.00
Others under Priority Sector Advances	32388.91	7041.19	21.74	870.72	2.69	614.38	1.90
Total Priority Sector Advances	240220.10	51719.78	21.53	22385.38	9.32	8435.35	3.51
Non-priority sector loans	157129.50	10571.73	6.73	4214.54	2.68	3182.63	2.03
Total Advances	397349.60	62291.51	15.68	26599.92	6.69	11617.98	2.92
Housing Loans	24370.87	5880.56	24.13	514.51	2.11	326.07	1.34
Education Loans	3968.48	735.47	18.53	170.1	4.29	156.97	3.96
Self Help Groups Advances	27450.60	2074.79	7.56	574.25	2.09	358.92	1.31







Review of Relief measures by Banks in Areas Affected by Natural Calamities:

Relief measures extended by banks in Drought affected areas during 2018-19 up to March, 2019: (Amount in crores)

Name of the Bank	Outs tanding Res ched	, ,	Amount rescheduled	
Tame of the Bank	No. of A/cs	Amount	No. of A/cs	Amount
Public Sector Banks	172254	1841.09	32048	348.08
Private Sector Banks	1081	7.99	1081	7.99
RRBs	365177	3733.83	14	0.07
Cooperative Banks	0	0	0	0.00
Grand Total	538512	5582.91	33143	356.14

Bank wise statement of relief measures extended during 2018-19 up to March, 2019 is placed as **Annexure No.37**

AGENDA- 7

Discussion on Policy Initiatives of the Central / State Government / RBI:

i) NABARD – Financial Inclusion Fund – A Differentiated Approach:

NABARD vide circular No.105/DFIBT-04/2019 dated 23.04.2019 communicated that, to address disparities in development of various areas and banks it was considered necessary to adopt a new strategy for financial inclusion. Hence, a differentiated strategy is being put in place for support from the FIF from the current financial year 2019-20 onwards.

Differentiated Strategy:

The strategy involves more thrust on backward districts that are constrained by various physical, economic and sociological characteristics, now termed as the Special Focus Districts (SFDs). The SFDs comprise all Aspirational districts, LWE districts and districts of Hill states, A & N islands as also those of the North Eastern Region. At present there are 313 SFDs in the country (7 in Andhra Pradesh). The grant support from FIF for projects implemented in these SFDs, has been enhanced to 90% of the eligible expenditure incurred by the implementing bank. The grant support for projects in other districts would be limited to 60%, 80% and 90% of eligible expenditure for Scheduled Commercial Banks (SCBs) including scheduled Small Finance Banks (SFBs) and Payment Banks (PBs), Regional Rural Banks (RRBs) and Rural Cooperative Banks (RCBs) respectively.

Schemes: The schemes under FIF have been categorized into three broad groups viz. (i) Standard Schemes on Tap (ii) Special Projects and (iii) Government Schemes.

Standard Schemes on Tap: there are fourteen schemes in this group, which will be available on tap. However, projects sanctioned under these schemes will have a specific implementation period from the respective date of sanction. These schemes cover activities such as financial literacy, banking technology adoption, regulatory and connectivity & power infrastructure.

Special Projects: Special Projects are 'pilot projects' which are sanctioned on a project basis and have project specific objectives and outcomes. The pilot projects sanctioned earlier such as Bank Sakhi, Training for BC, CFL etc. and some projects that have balance sanctioned commitments have been grouped under this category.

Government Schemes: Government Schemes, as and when required, will be implemented by NABARD, Head office. At present support for establishment of Aadhaar Enrolment and Update Centres (AECs) and 20 lakh BHIM Aadhaar Pay Devices is available upto 30 September 2019 for assistance.

Approach to FI: To achieve the goals of this differentiated strategy, banks need to adopt a scientific process for identification of area, do proper planning, submit proposal to NABARD, Regional Office for sanction and effectively implements chemes, monitor the outcomes and daim eligible expenditure from NABARD, Regional Office. All banks are requested to plan their requirements for financial literacy and inclusion infrastructure assistance from FIF, in both physical as well as financial terms and ensure that these are in sync with Financial Inclusion Plans of the bank, Gram Panchayat Development Plan, and the State's preference for backward districts as well as blocks. To enable this, it has been decided that from the current year onwards all banks including the Scheduled Commercial Banks will submit the proposals under FIF to the respective regional offices of NABARD (subject to certain exceptions), to enable better control on state-wise implementation of the schemes with better monitoring of desired outcomes.

AGENDA-8

Improving Rural Infrastructure / Credit absorption Capacity:

A. Any Large Project conceived by the State Government to help improve C-D Ratio:

During the meeting of Sub-committees held on 03.08.2018 Government requested banks to extend necessary support to the large scale Infrastructure Projects which are DPR based Bankable Projects.

Forum is requested to deliberate on the issue.

B. Explore the scope of State – Specific Potential growth areas:

NABARD has compiled salient features of various subsidy schemes (pertaining to Horticulture, Dairy, Fisheries, Farm Mechanization etc.) of the State Government in a "booklet form" for dissemination among bankers and other stakeholders, to enable them to tap the potential



available in convergence with the subsidy schemes and enhance their investment credit portfolio and released the booklet during 204th meeting of SLBC of Andhra Pradesh..

Banks and Government Departments are requested to give more focus / thrust to these sectors for development of the State.

C. Discussion on findings of region-focused studies, if any, and implementing the suggested solutions:

NABARD - Area Development Schemes (ADS): Considering the large number of small and marginal farmers and people below the poverty line in the country and also the extensive canvas of agriculture and rural development, there is a felt need for promoting single purpose small projects / schemes on a duster basis. These duster based single purpose small projects taken up together are termed as Area Development Schemes (i.e. financing of dairy units, dug wells / pumpsets / borewells, sericulture, horticulture crops, farm forestry projects, etc.) and sanctioned to a single bank or to a number of banks. Besides enabling the economic development of the people at large, it facilitates planning and execution of infrastructure facilities viz., backward and forward linkages.

D. Identification of gaps in Rural and Agriculture Infrastructure which need Financing:

Progress in lending to Agriculture Term Loans including Agriculture Infrastructure & Ancillary Activities up to 31.03.2019.

(Rs.in crores)

	Target	Achie ve ment	% of Achievement
Public Sector Banks	15238.31	18060.18	118.52%
Private Sector Banks	4300.66	4550.00	105.80%
Coop. Banks	1388.42	1293.62	93.17%
RRBs	5636.61	5935.92	105.31%
Total	26564.00	29839.72	112.33%

Banks are requested to instruct branches to identify the gaps in rural and infrastructure which need financing and extend necessary finance to Rural Godowns, Cold Storages, Solar Power, Agro Processing, Horticulture, Allied Activities, Agri – Marketing etc.

AGENDA- 9

Efforts towards Skill Development:

Rural Self Employment Training Institutes in Andhra Pradesh: Rural Self Employment Training Institutes (RSETIs) should be more actively involved and monitored at various fora of LBS particularly at the DCC level. Focus should be on development of skills to enhance the credit absorption capacity in the area and renewing the training programmes towards sustainable micro



enterprises. RSETIs should design specific programmes for each district/block, keeping in view the skill mapping and the potential of the region for necessary skill training and skill upgradation of the rural youth in the district.

Performance of RSETIs in the State during 2018-19 up to 31.03.2019:

Target for	18-19	Achie ve ment for 18-19		
No. of Training No. of		No. of Training	No. of	
Programmes to be	Candidates to	Progra mmes	Candidates	
Conducted be Trained		Conducted	Trained	
400	10405	406	10645	

Statement of performance of RSETIs for the financial year 2018-19 up to March, 2019 is endosed as **Annexure No.39**

Good number of candidates are being trained every year under EDP / Skill development / Skill upgradation programmes conducted by RSETIs. The number of candidates who got the credit assistance from banks is very low. Hence, controlling authorities of all banks are requested to give necessary instructions to their branches to accord preference to the candidates trained in RSETI for credit assistance subject to fulfilling the bank guidelines.

AGENDA- 10

Steps taken for improving Land Record, Progress in Digitization of Land Records: Loan charge creation module in AP web land portal:

In the state of Andhra Pradesh, with the initiation of GoAP in coordination with NIC, banks were provided with the facility of online viewing the digitalized land records from their branches and NIC has provided user IDs and passwords for banks in this regard. Further, the Loan charge creation module website has been made operational to enable the banks to create charge on the land.

Banks have made Charge Creation for 45,63,508 loan accounts in the AP web land portal as on 27.05.2019 and charges were approved for 42,66,078 loan accounts.

Bank wise details of Charge Creation as on 27.05.2019 is placed as Annexure No.38

Sharing of Success Stories and New Initiatives:

i) Success Story of Mr.G. Dharani Kumar:

Mr.G.Dharani Kumar joined as a trainee in Andhra Bank Rural Self Employment Training Institute, Tirupathi for "Cell Phone Repairs and Services" Course and completed the same in the month of February 2019. During the course period he leamt mobile Repairs & Service, Software installation etc., Further, he has leamt soft skills like advantages of Self Employment, Competencies of Entrepreneur, Time Management Skills, Effective Communication Skills, Problem Solving Methods, Marketing Management Skills etc.,

After completion of training, he has established a "mobile phone sales & service" shop by name "Nani Mobiles" at Pakala. He has been eaming Rs. 20,000/- per month.



ii) Success Story of Mr. Shaik Subhani Khan:

Mr. Shaki Subhani Khan studied up to 10^{th} dass, as he was not good at studies his father joined him at an electrical shop. He has been working in an electrical shop at Guntur for a period of 3 years. He was paid a monthly salary of Rs.5000/- per month which was not sufficient to meet his family expenditure. He proposed to establish self employment venture to improve his financial position.

He approached the ABIRD for training and enrolled in Air Conditioner & Refrigeration servicing cource and he has successfully completed his training. During the training period he learnt the technique of servicing Refrigerators & Air Conditioners and equipped with all the necessary skills in repairing and servicing.

After completing the training he worked as wage employee in AC repairing centre for 4 months and after developing confidence he established his own unit in the name of M/s ARK Services. Presently, he is manufacturing Sugar cane juice machines, Cooling boxes, Bakery boxes and other cooling machines as per orders. He invested his own funds of Rs. 1,00,000/- to establish the unit. With good quality customer service his business has increased and presently he is getting income of Rs.15,000/- to Rs.20,000/- per month. Besides he is also providing employment to two persons.



Discussion on Market Intelligence Issues:

Awareness is to be created to the people on Ponzi schemes & Scams like;

- ✓ Promise of returns on investments that are much higher than those offered by banks.
- ✓ Schemes offering rewards for enrolling friends, family, and / or appointing distributors.
- ✓ Offer for free services from unknown entities and websites.
- ✓ Attractive marketing material with complex and new investment options, with the sales person following up dailyand offering incentives for early registration or saying that the scheme is a vailable for only a limited period.
- ✓ Entity or the Sales Person is not authorized by RBI, IRDAI, SEBI, NHB
- ✓ Telephone calls which either offer rewards or threaten prosecution, penalty, etc.
- ✓ Emails / SMS from unknown individuals or regulators or government organizations asking for your bank account details.

AGENDA- 13

Issues remaining unresolved at DCC / DLRC Meeting:

i) Conduct of meetings during March, 2019 Quarter under Lead Bank Scheme to review the key banking parameters in the districts for December, 2018: Details of DCC / DLRC meetings conducted in 13 districts during March, 2019 quarter are furnished hereunder.

	DC	С	DLRC		
District	Scheduled	Conducte d	Scheduled	Conducte d	
	Date	Date	Date	Date	
Sri kakula m	14.02.2019	20.03.2019	08.03.2019	20.03.2019	
Viziana gara m	25.03.2019	23.04.2019	29.03.2019	23.04.2019	
Visakhapatnam	26.03.2019	26.04.2019	26.03.2019	-	
East Goda va ri	28.01.2019	-	28.01.2019	-	
West Godavari	13.03.2019	12.02.2019	20.03.2019	-	
Krishna	26.03.2019	26.03.2019	26.03.2019	26.03.2019	
Guntur	22.03.2019	-	26.03.2019	-	
Pra kasam	22.02.2019	21.02.2019	22.03.2019	-	
SPS Nellore	26.02.2019	26.02.2019	26.02.2019	26.02.2019	
Chittoor	21.03.2019	-	21.03.2019	-	
YSR Kadapa	11.03.2019	-	11.03.2019	-	
Kurnool	15.02.2019	22.03.2019	27.02.2019	-	
Ananthapu <i>r</i> a mu	08.03.2019	08.03.2019	08.03.2019	08.03.2019	

DCC should give adequate feedback to the SLBC on various issues that needs to be discussed on a wider platform, so that these receive adequate attention at the State Level.



ii) Block Level Bankers' Committee (BLBC) Meetings – Conduct; Participation of Branch Managers:

Reserve Bank of India vide letter FIDD (H) / LBS.No.415/02.03.044/2018-19 dated 10.05.2019 informed that the branch managers of many banks are not participating in Block Level Bankers' Committee (BLBC) / Joint Mandal Level Bankers' Committee (JMLBC) meetings regularly.

RBI advised controlling authorities of banks to issue instructions to all branch managers to participate in the BLBC meetings without fail. Further, as Controlling Heads, controlling authorities may also attend a few of the BLBC meetings selectively, as envisaged.

In this regard, SLBC vide Lr. No. 2716/30/318/048 dated 13.05.2019 requested that;

- ✓ Controlling authorities of all Banks to issue necessary instructions to all branch managers to participate in the BLBC meetings without fail and Controlling Heads of Banks may also attend a few of the BLBC meetings selectively.
- ✓ Controlling authorities of Lead Banks in the state to ensure that BLBC meetings are convened at prescribed intervals by the Lead District Managers (LDMs) concerned

AGENDA - 14

Timely submission of data to SLBC by Banks and LDMs:

It is observed that the Reports / Data is received from many banks and LDMs with inordinate delay, that too after constant persuasion through mails / personal contacts, resulting in delay of the consolidation process at SLBC. Further, on many occasions a lot of inconsistencies are observed in the data so submitted by Banks/LDMs and a lot of time is lost in getting the corrected data. Inconsistencies are also observed in the District-wise data being submitted by the banks to LDMs and SLBC and reconciliation of the same is also delaying the consolidation process.

SLBC, AP web site is providing on line data entry portal where Bankers are required to upload the data flow. However, most of the Banks are submitting data in Excel format and the data is being entered by SLBC Manually for consolidation. Though some banks could upload the data, it is with some errors. Hence, SLBC is preparing the data manually. Banks are requested to strictly adhere to upload in the web portal of SLBC with data accuracy.

Controllers are requested to sensitize the staff responsible for preparation and submission of data as per time lines to enable SLBC to submit the data to all concerned as per schedule and conduct the meetings of SLBC as per the yearly calendar.

Other Issues:

i) Credit Flow to Minority Communities, Weaker Sections, Women and SC/STs (outstandings):

(Rs. In Crores)

S.No.	Yearended	Weaker sections	Women	Minority communities	SC/ST
1	March, 2016	55,687	39,058	13,150	9,989
2	March, 2017	58,339	39,482	12,690	11,080
3	March, 2018	68,259	44,602	14,195	12,754
4	March, 2019	91,243	47,548	15,567	14,733
S	ti pulati on	10% of ANBC	5% on NBC		
% of Achievement		27.48%	14.32%		
for	March,2019	27.40/0	14.32/0		

All scheduled commercial banks are required to ensure that within the overall target for priority sector lending and the sub-target of 10 percent for the weaker sections, sufficient care is taken to ensure that minority communities also receive an equitable portion of the credit.

ii) Position of MFI finance extended as on 31.03.2019:

S.No	Particulars	Amt. in Crores
1	Cumulative Amount of Loans sanctioned so far	236.57
2	Cumulative Loans Disbursed so far	236.22
3	Total Loans outstanding	195.30
4	Total a mount due for payment (Demand)	48.62
5	Total a mount recove red	21.54
6	Total a mount overdue	27.08
7	Out of (6) amount overdue [Standard]	0.30
8	Out of (6) amount overdue [NPA]	26.78
9	Non Fund exposure / Off Balance Sheet exposure O/s	0.00

iii) Circulars issued by RBI:

Date	Circular No.	Reference	Title		
07.03.2019	137	FIDD.CO.FSD.BC.No.	Interest Subvention Scheme for Short term Crop		
07.03.2013	137	15/05.02.001/2018-19	Loans during the years 2018-19 and 2019-20		
06.05.2019	179	FIDD.CO.Plan.BC.	Priority Sector Lending – Targets and		
00.03.2019	1/9	18/04.09.01/2018-19	Classification		

iv) Performance of Regional Rural Banks on important parameters:

Bank Net Work - No. of Branches

S. No	Name of the RRB	31.03.2016	31.03.2017	31.03.2018	31.03.2019
1	APGVB	267	270	278	281
2	APGB	500	530	549	552
3	CGGB	174	192	204	218
4	SGB	181	195	210	220
	Total	1122	1187	1241	1271

Deposits:

(Rs.In crores)

S. No	Name of the RRB	31.03.2016	31.03.2017	31.03.2018	31.03.2019
1	APGVB	3420.66	4422.64	5000.35	5909.10
2	APGB	9594.65	11553.91	13064.15	14327.04
3	CGGB	2733.36	3291.26	3906.72	4457.77
4	SGB	3696.14	4473.16	5326.64	5750.55
	Total	19444.81	23740.97	27297.86	30444.46

Advances

(Rs.In crores)

S. No	Name of the RRB	31.03.2016	31.03.2017	31.03.2018	31.03.2019
1	APGVB	2637.64	3275.78	3789.60	4362.28
2	APGB	8764.81	10067.18	11974.90	13960.92
3	CGGB	2428.78	3045.27	3739.26	4622.72
4	S G B	3555.03	3918.97	4711.67	5719.14
	Total	17386.26	20307.20	24215.43	28665.06

CD Ratio

S. No	Name of the RRB	31.03.2016	31.03.2017	31.03.2018	31.03.2019
1	APGVB	77.11	74.07	75.79	73.82
2	APGB	91.35	87.13	91.66	97.44
3	CGGB	88.86	92.53	95.71	103.70
4	SGB	96.18	87.61	88.45	99.45
CD ratio of all RRBs		89.41	85.54	88.71	94.16



Total Agriculture Advances

(Rs. In crores)

S. No	Name of the RRB	31.03.2016	31.03.2017	31.03.2018	31.03.2019
1	APGVB	1798.32	2295.66	2628.44	3019.36
2	APGB	6786.23	8030.36	9526.54	11104.83
3	CGGB	1988.67	2421.97	2821.63	3589.13
4	SGB	2757.79	3025.51	3623.98	4642.08
	Total	13331.01	15773.50	18600.59	22355.40

Short Term Crop Production Loans

(Rs. in crores)

S. No	Name of the RRB	31.03.2016	31.03.2017	31.03.2018	31.03.2019
1	APGVB	804.41	980.90	1144.52	1336.63
2	APGB	3920.08	5004.93	6162.81	7371.20
3	CGGB	1556.67	1864.70	2098.84	2581.12
4	SGB	2025.11	2097.50	2554.60	3182.52
	Total	8306.27	9948.03	11960.77	14471.47